800 West Main Street Whitewater, WI 53190 www.uww.edu/financialaid p 262-472-1130 f 262-472-5655 uwwfao@uww.edu

Frequently Asked 2022-2023 Verification Questions

The U.S. Department of Education selects approximately 30% of students who complete the Free Application for Federal Student Aid (FAFSA) for verification. Verification does not mean that you did something wrong – it is a process in which we must collect documentation from you to verify that the data reported on the FAFSA was entered accurately. This document will answer frequently asked questions regarding verification.

- 1. How do I know what documents I must submit to complete verification?
 - a. Students selected for verification will receive notification from the Department of Education on their Student Aid Report that they have been selected for verification, and then the UW-W Financial Aid Office will send the student a letter or an email listing the documents we need to collect. In addition, the required documents will appear on the To Do List in WINS.
- 2. How do I submit the verification documents to the UW-Whitewater Financial Aid Office?
 - a. Documents can be faxed to us at (262) 472-5655, be dropped off in person in Room 130 of Hyer Hall, or mailed to us at the following address:


UW-Whitewater Financial Aid Office, Hyer Hall 130 800 West Main Street Whitewater, WI 53190

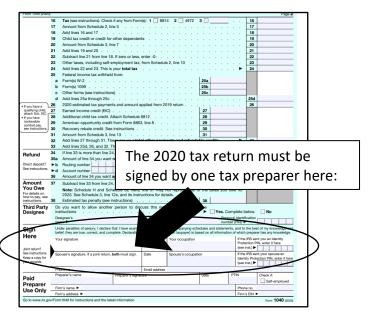
- b. We do not recommend submitting documents via email if those documents contain personal information (social security number, date of birth).
- 3. Why am I being asked for 2020 tax information?
 - a. The 2022-2023 FAFSA uses 2020 tax information according to federal regulations.
- 4. How do I obtain a tax transcript?
 - a. **Get Transcript by Mail** Go to https://www.irs.gov/, click "Get Your Tax Record." Click "Get Transcript by Mail." Make sure to request the "Return Transcript" and NOT the "Account Transcript." The transcript is generally received within 10 business days from the IRS's receipt of the online request. Once you receive it from the IRS, you will need to send a copy to the UW-W Financial Aid Office.
 - b. **Get Transcript Online** Go to https://www.irs.gov/, click "Get Your Tax Record." Click "Get Transcript Online." Make sure to request the "Return Transcript" and NOT the "Account Transcript." To use the Get Transcript Online tool, the user must have (1) access to a valid email address, (2) a text-enabled mobile phone (pay-as-you-go plans cannot be used) in the user's name, and (3) specific financial account numbers (such as a credit card number or an account number for a home mortgage or auto loan). The transcript displays online upon successful completion of the IRS's two-step authentication. Once you receive it from the IRS, you will need to send a copy to the UW-W Financial Aid Office.
 - c. **Automated Telephone Request** 1-800-908-9946. Transcript is generally received within 10 business days from the IRS's receipt of the telephone request. Once you receive it from the IRS, you will need to send a copy to the UW-W Financial Aid Office.
 - d. Paper Request Form IRS Form 4506T-EZ or IRS Form 4506-T. You can obtain these forms from the IRS website, and mail or fax them to the IRS after completing them. The transcript is generally received within 10 business days from the IRS's receipt of the paper request form. Once you receive it from the IRS, you will need to send a copy to the UW-W Financial Aid Office.



800 West Main Street Whitewater, WI 53190 www.uww.edu/financialaid p 262-472-1130 f 262-472-5655 uwwfao@uww.edu

- 5. Is there an alternative to sending in the tax transcript?
 - a. There are two alternatives. You can (1) log back into your FAFSA and use the IRS Data Retrieval to import your tax information directly from the IRS or you can (2) submit a **signed** copy of your **federal** tax return, along with Schedules 1, 2, & 3. As most tax filers do not sign the copy to keep, be sure to sign the second page of the federal 1040 prior to submitting it, however.





- 6. How do I obtain a verification of non-filing letter from the IRS?
 - a. **Get Non-Filing Letter by Mail** Go to https://www.irs.gov/, click "Get Your Tax Record." Click "Get Transcript by Mail." Make sure to request the "Verification of Non-filing Letter." The letter is generally received within 10 business days from the IRS's receipt of the online request. Once you receive it from the IRS, you will need to send a copy to the UW-W Financial Aid Office.
 - b. **Get Non-Filing Letter Online** Go to https://www.irs.gov/, click "Get Your Tax Record." Click "Get Transcript Online." Make sure to request the "Verification of Non-filing Letter." To use the Get Transcript Online tool, the user must have (1) access to a valid email address, (2) a text-enabled mobile phone (pay-as-you-go plans cannot be used) in the user's name, and (3) specific financial account numbers (such as a credit card number or an account number for a home mortgage or auto loan). The letter displays online upon successful completion of the IRS's two-step authentication. Once you receive it from the IRS, you will need to send a copy to the UW-W Financial Aid Office.
 - c. Paper Request Form To order this by mail, complete Form 4506-T, which can be found at https://www.irs.gov/forms-pubs/about-form-4506-t. Complete steps 1-4, check the box in #7, Verification of Non-filing and in #9, use 12/31/2020 as the date for 2022-2023 verification materials. Mail or fax to the location identified on page 2 of the form based on your state of residence. Once you receive the Non-filing letter from the IRS, please submit it to us. (see next page)




800 West Main Street Whitewater, WI 53190 www.uww.edu/financialaid p 262-472-1130 f 262-472-5655 uwwfao@uww.edu

Form 4506-T (March 2021) Department of the Treasury Internal Revenue Service	Request for Tran: ➤ Do not sign this form unless all ➤ Request may be rejected if ➤ For more information about For	OMB No. 1545-1872	
our automated self-help service		charge. See the product list below. You can quickly reque Get a Tax Transcript under "Tools" or call 1-800-908-9 le to get a copy of your return.	
1a Name shown on tax r shown first.	eturn. If a joint return, enter the name	First social security number on tax return, individu number, or employer identification number (see in	al taxpayer identification istructions)
2a If a joint return, enter	spouse's name shown on tax return.	2b Second social security number or individual identification number if joint tax return	I taxpayer
	s (including apt., room, or suite no.), city, stat	,	
4 Previous address sho	wn on the last return filed if different from line	3 (see instructions)	
5 Customer file number	if applicable) (see instructions)		
Note: Effective July 2019, the Page 2 for additional information		your address of record. See What's New under Futur	re Developments on

6	Transcript requested. Enter the tax form number here (1040, 1065, 1120, etc.) and check the appropriate box below. Enter only one tax form number per request. ▶							
а	Return Transcript, which includes most of the line items of a tax return as filed with the IRS. A tax return transcript does not reflect changes made to the account after the return is processed. Transcripts are only available for the following returns: Form 1040 series, Form 1065, Form 1120-A, Form 1120-L, and Form 1120-L, Return transcripts are available for the current year and returns processed during the prior 3 processing years. Most requests will be processed within 10 business days .							
ь	b Account Transcript, which contains information on the financial status of the account, such as payments made on the account, penalty assessments, and adjustments made by you or the IRS after the return was filed. Return information is limited to items such as tax liability and estimated tax payments. Account transcripts are available for most returns. Most requests will be processed within 10 business days .							
С	c Record of Account, which provides the most detailed information as it is a combination of the Return Transcript and the Account Transcript. Available of current year and 3 prior tax years. Most requests will be processed within 10 business days							
7	7 Verification of Nonfiling. Which is proof from the IRS that you did not file a return for the year. Current year requests are only a valiable after Jone 16th. There are no availability restrictions on prior year requests. Most requests will be processed within 10 business day.							
8	8 Form W-2, Form 1099 series, Form 1098 series, or Form 5498 series transcript. The IRS can provide a transcript that includes data from these information returns. State or local information is not included with the Form W-2 information. The IRS may be but provide this transcript information for up to 10 years. Information for the current year is generally not available until the year after it is filled with the IRS. For example, W-2 information for 2016, filed in 2017, will likely not be available from the IRS until 2018. If you need W-2 information for retirement purposes, you should contact the Social Security Administration at 1-800-72-213. Most requests will be processed says.							
	nt: If you need a copy of Form W-2 or Form 1099, you should first contact the payer. To get a copy of the Form W-2 or Form 1099 filed pur return, you must use Form 4506 and request a copy of your return, which includes all attachments.							
9	Year or period requested. Enter the period and on the under or period, using the mm/dd/yyyy format. If you are requesting more than four years or periods, you must attack another Form 4506-T. For couests relating to quarterly tax returns, such as Form 941, you must enter each quarter or tax period separafiely. 12 / 31 / 2020 13 / 1000 15 / 17 / 1 / 1 / 1 / 1 / 1 / 1 / 1 / 1 /							
Signature of taxpayer(s). I declare that I am either the taxpayer whose name is shown on line 1a or 2a, or a person authorized to obtain the tax information requested. If the request applies to a joint return, at least one spouse must sign. If signed by a corporate officer, I percent or more shareholder, partner, managing member, guardian, tax matters partner, executer, receiver, administrator, trustee, or party other than the taxpayer, I certify that I have the authority to execute Form 4508-T on behalf of the taxpayer, Note: This form must be received by IRS within 120 days of the signature date.								
	phone number of taxpayer on line is the authority of sign the Form 4506-T. See instructions.							
sia/	Signature (see instructions) Date							
Here	Title (if line 1a above is a corporation, partnership, estate, or trust)							
	Spouse's signature Date							
For Pri	ivacy Act and Paperwork Reduction Act Notice, see page 2. Cat. No. 37667N Form 4506-T (Rev. 3-2021)							

- 7. I can't find my W-2s, what can I do?
 - a. If you cannot find your W-2s, first contact your employer to obtain a copy. If the employer cannot provide a copy, obtain a copy from the IRS using Form 4506-T and complete it as seen below. Mail the form to the IRS using the address on page 2 of the form and when you receive the wage and income transcript back, please send us a copy. If you cannot obtain a copy from the IRS, please contact our office for a "missing W-2 form."



6	Transcript requested. Enter the tax form number here (1040, 1065, 1120, etc.) and check the appropriate box below. Enter only one tax form							
	number per request. ►							
а	Return Transcript, which includes most of the line Items of a tax return as filed with the IRS. A tax return transcript does not reflect changes made to the account after the return is processed. Transcripts are only available for the Itolivoing returns: Forth 1040 series, Form 1055, Form 1120-H, Form 1120-H, Form 1120-L, and Form 1120-R, Return transcripts are available for the current year and returns processed during the prior 3 processing years. Most requests will be processed within 10 business days.							
b	b Account Transcript, which contains information on the financial status of the account, such as payments made on the account, penalty assessments, and adjustments made by you or the IRS after the return was field. Return information is infrinted to items such as tax failing and estimated tax payments. Account transcripts are available for most returns. Most requests will be processed within 10 business days							
С	Record of Account, which provides the most detailed information as it is a combination of the Return Transcript and the Account Transcript. Available for current year and 3 prior tax years. Most requests will be processed within 10 business days							
7	Verification of Nonfiling, which is proof from the IRS that you did not file a return for the year. Current year requests are only available after June 16th. There are no availability restrictions on prior year requests, Most requests will be processed within 10 business days							
8	Form W-2, Form 1099 series, Form 1098 series, or Form 5498 series transcript. The IRS can provide a transcript that includes data from these information returns. State or local information is not included with the Form W-3 Hormandon. The IRS may be able to provide the transcript information for yet 54, 299a. Information for the current year 18 generally not available until the year after it is filled with the IRS. For example, W-2 information for 2016, filed in 2017, will likely not be available from the IRS until 2018. If you need W-2 information for reference years and the processed with not business flavs.							
Cautio	n: If you need a copy of Form W-2 or Form 1099, you should first contact the payer. To get a copy of the Form W-2 or Form 1099 filed							
	ur return, you must use Form 4506 and request a copy of your return, which includes all attachments.							
Signati	Year or period requested. Enter the ending data of the year or period, using the mm/dd/yyy format. If you are requesting more than four years or periods, you must attach aparter Form 4506-T. For quests relating to quarterly tax returns, such as Form 941, you must enter each quarter or tax period separates. 12 / 31 / 2020							
shareho certify	ision requessed. If the request applies a joint return, at least one spouse miss sign, it signed by a corporate ornicer, i percent or more older, partner, managing member, guardian, tax matters partner, executor, receiver, administrator, trustee, or party other than the taxpayer, I that I have the authority to execute Form 4506-T on behalf of the taxpayer. Note: This form must be received by IRS within 120 days of the reclate.							
Sig	natory attests that hershe has read the attestation clause and upon so reading declares that he/she she authority to sign the Form 4506-T. See instructions.							
/								
	Signature (see instructions) Date							
Sign Here	Title (if line 1a above is a corporation, partnership, estate, or trust)							
	Spouse's signature Date							
For Pri	vacy Act and Paperwork Reduction Act Notice, see page 2. Cat. No. 37667N Form 4506-T (Rev. 3-2021)							



800 West Main Street Whitewater, WI 53190 www.uww.edu/financialaid p 262-472-1130 f 262-472-5655 uwwfao@uww.edu

- 8. If I am submitting a document via email, how can I sign it without printing it off first?
 - a. Download (save) the form to your computer.
 - b. Go to the location you saved the form and open it using Adobe Acrobat.
 - c. On the right hand side of the page you should see "Comment" menu select that.
 - d. A new menu will open on the top of the page and you will see an icon that looks like a pencil (when you hover over it, it will be say "use drawing tool."
 - e. Go to the signature line and use the drawing tool to insert your signature.
 - f. Save the PDF and then email it to us.
- 9. Are there deadlines for submitting verification documents?
 - a. Yes. It is recommended that you submit all verification documents by the priority date of January 1 for the 2022-2023 academic year, the priority date is January 1, 2022. If you are unable to submit documents by January 1, please submit as soon as possible. For most financial aid programs, including Federal Direct Loans, verification documents must be submitted no later than two weeks prior to the last day of the term or your last day of attendance for that term, whichever is earlier, in order to receive aid. For a Federal Pell Grant, verification documents must be submitted no later than 120 days after the last day of attendance or the final deadline for the academic year, whichever is earlier: for 2022-2023, the final deadline is September 10, 2023.
- 10. Why do I have to include my spouse's information if we were not married in 2020?
 - a. Per Federal Regulations, the FAFSA requires you to list your marital status as of the date you sign and submit your FAFSA. In addition, the federal regulations require you to include spousal income information if you are married as of the date you sign and submit the FAFSA, regardless of whether or not you were married in 2020.
- 11. Why is my step-parent's information required?
 - a. As a dependent student, the FAFSA requires you list the parental information of the parent with whom you lived with more during the 12 months preceding the date you filed the FAFSA*. If that parent is remarried as of the date you filed the FAFSA, you must include your step-parent's information, even if they were not married to your parent in 2020. (*if you lived with both parents equally, you include the parent's (and step-parent's) information from you received more financial support in the past 12 months.

12. How do I obtain a 1040-X?

- a. A 1040-X is filed when you or the IRS makes a correction to your originally filed federal tax return. If you do not have a copy of your 1040-X contact your tax preparer for a copy. If you are unable to obtain a copy of the 1040-X from your tax preparer, you will need to request a "Record of Account" from the IRS.
- b. To order this by mail, complete Form 4506-T, which can be found at https://www.irs.gov/forms-pubs/about-form-4506-t. Complete steps 1-4, check the box in #6c, Record of Account and in #9, use 12/31/2020 as the date for 2022-2023 verification materials. Mail or fax to the location identified on page 2 of the form based on your state of residence. Once you receive the Record of Account from the IRS, please submit it to us. (see next page)



800 West Main Street Whitewater, WI 53190 www.uww.edu/financialaid p 262-472-1130 f 262-472-5655 uwwfao@uww.edu

					ranscript requested. Enter the tax form number here (1040, 1065, 1120, et umber per request. ►	c.) and check the appropris	te box below. Enter only one tax form	l
Form	4506-T Request for Transcript Do not sign this form unless all applicate Do not sign this form unless all applicates all ap	ble lines have been completed. OMB No. 1545-1872		c F	eturn Transcript, which includes most of the line items of a tax return as nanges made to the account after the return is processed. Transcripts are prom 1065, Form 1120, Form 1120-A, Form 1120-H, Form 1120-H, and Form dreturns processed during the prior 3 processing years. Most requests will	only available for the follo 1120S. Return transcripts	wing returns: Form 1040 series, are available for the current year	
Intern	Department of the Treasury Exercises may be rejected if the form is incomplete or illegible. ► For more information about Form 4506-T, visit www.irs.gov/form4506t. Tip. Use Form 4506-T to order a transcript or other advantagement from the department of the transcript. Exercises Transcript or the product list below. You can quickly request			a	ccount Transcript, which contains information on the financial status of the sessments, and adjustments made by you or the IRS after the return was fill diestimated tax payments. Account transcripts are available for most returns.	ed. Return information is lin Most requests will be proce	ited to items such as tax liability ssed within 10 business days .	
our automated self-help service took - reaso void us at IRS.gov and click on "Get a Tax Transcript Too a "Tools" or call 1-800-908-948. If you need a copy of your return, use Four 1006, Request for Copy of Tax Return. There is a fee to get a copy of your return.			<		ecord of Account, which provides the most detailed information as it is anscript. Available for current year and 3 prior tax years. Most requests will	be processed within 18 but	iness days	\supset
18		irst social security number on tax return, individual taxpayer identification number, or employer identification number (see instructions)		a	erification or Norming, which is proof from the IRS that you did not file a fter June 15th. There are no availability restrictions on prior year requests. M prm W-2, Form 1099 series, Form 1098 series, or Form 5498 series transc	ost requests will be proces	ed within 10 business days	
-22	If a joint return, enter spouse's name shown on tax return.	Second social security number or individual taxpayer dentification number if joint tax return	payer		ese information returns. State or local information is not included with the anscript information for up to 10 years. Information for the current year is gene ample, W-2 information for 2016, filled in 2017, will likely not be available from urposes, you should contact the Social Security Administration at 1-800-772-12	orm W-2 information. The ally not available until the ye the IRS until 2018. If you no	IRS may be able to provide this ar after it is filed with the IRS. For ed W-2 information for retirement	
(_					If you need a copy of Form W-2 or Form 1099, you should first contact the preturn, you must use Form 4506 and request a copy of your return, which in		Form W-2 or Form 1099 filed	l
Current name, address (including apt., room, or suite no.), city, state, and ZIP code (see instructions) Previous address shown on the last return filed if different from line 3 (see instructions)				y	ear or period requested. Enter the ending date of the year or period, uslears or periods, you must attend another Form 4506-T. For requests related under or tax period speciately.			l
				Caution:	Do not sign this form unless all applicable lines have been completed.	/ /	/ / /	l
5	Costomer file number (if applicable) (see instructions)			informatio	e of taxpayer(s). I declare that I am either the taxpayer whose name is s in requested. If the request applies to a joint extent, at least one spouse er, partner, managing member, guardian, tax matters partner, executor, r	must sign. If signed by a	corporate officer, 1 percent or more	l
	: Effective July 2019, the IRS will main teat transcript requests only to your add	drass of record. See What's New under Future Developments on		certify the signature	It I have the authority to execute Form 4506-T on behalf of the texpayor.	lete: This form must be re	ceived by IRS within 120 days of the Phone number of taxpayer so line	
					\	l	1a or 2a	
				Sign Here	Signature (see instructions) Title (if line 1a above is a corporation, partnership, estate, or trust)	Date		
			(Here	Title (if line 1a above is a corporation, partnership, estate, or trust)	Date		
				1	r opouse's signature	Date		ĺ